



New Husqvarna Viking Epic 3 Coming Soon, Watch Your Emails for Details!

- Arrow, Kangaroo, Koala, and Horn Floor Model Sewing Machine Furniture Sale-20% - 50% Off includes New and Floor Models
- Select Open Stock and Floor Models on sale, All come with full factory warranties
- All Sewing, Quilting, and Embroidery Machines on sale!
- Used Machines are Half Off our Orange Sale Sticker Price. Come see the huge selection starting at \$99!



Country Stitches, Ltd. 2200 Coolidge Rd. at Lake Lansing Rd. East Lansing, MI 48823

Time Dated Material

PRESORTED STANDARD U.S. POSTAGE PAID PERMIT NO. 1776 FENTON, MI

FREE \$699 KIWI



With Purchase of Select Sewing Cabinets from Kangaroo Sewing Furniture





Retail \$1199.99

Sale

\$899.99

Eleanor

- Electric height control with 4 memory settings for the perfect serging and sewing height
- Height adjustable from: 28.7" 48.4"
- Ultra comfortable sit-orstand options for serging, sewing, and cutting projects
- Lift opening accommodates standard sergers and sewing machines on the market, up to 40 lbs
- Sewing lift raises to create flush work surface for cutting projects, or traditional

2

desk usage





MODA is Back!


We are carrying Moda fabrics again! We already have 30 bolts of Grunge in stock and more on the way. We have a variety of Moda fabrics from different designers as well. There are a bunch of fabric lines already ordered so watch our weekly emails,



Facebook and Instagram to see when more Moda arrives.

Teal-ing Good Block of the Month

Wilmington Prints Finished Size: 98" x 102" approx.



An astounding coordination of teals, blues, and turquoise batiks. This striking 11-month program has teal batik fabrics ranging from almost white to almost black artistically shaded together to create an Ombre effect. This program begings in September 2023.

Registration Fee: \$39.99 (Includes month 11 kit fee) Monthly kit: \$32.99 CS Full Kit: \$329.99 (pick up the whole kit now) Oops Kit: \$44.99 Shipping available for a fee if needed.




Use ourAccuQuilt Cutting Machines in class for free! Scissors and rotary cutters are so passe. The AccuQuilt stateof-the-art fabric die cutting systems are accurate, effortless, and 90% faster! Use one of these cutting machines in our classes to cut your fabric for your project. Get to sewing your project

faster by using our cutting machine. Ask us about this option when you sign up for class!



Zephyr Block of the Month

Wilmington Prints Finsihed Size: 96" x 102" approx.



The Zephyr quilt is all about the color effect created by overlapped color placement from block to block. Quilters with moderate skills or a very confident beginner looking for a bit of a challenge will find it achievable and enjoyable. This 10 month program begins in September 2023.

Registration Fee: \$39.99 (Includes month 10 kit fee) Monthly kit: \$32.99 CS Full Kit \$299.99 (pick up the whole kit now) Oops Kit: 46.99

Shipping available for a fee if needed.

Ann's Happy Hour

Join Ann the third Saturday of every month at 10:30am so she can show you what's happening at Country Stitches. Every month she will demonstrate the 2023 BOM Sampler Block for that month, new products, and at least one technique.

Every month has the following:

- Discounted items
- Free patterns
- Happy hour exclusive deals!
- And Fun, fun, fun!
- I look forward to seeing you soon,



Sign up ASAP, space for the In-Store option is limited. FREE!

10:30am-12:30pm

Saturday, September 23 (4th Saturday), October 21, November 18, December 9 (2nd Saturday)

East Lansing: In-store: Call 517-351 2416 ext 3



Jackson: Virtual: Go into the Jackson store to watch Ann on the big screen. Call 517-782-7100 or email countrystitchesjackson@gmail.com Virtual from Home: Call the EL store at 517-351-2416 ext. 3 or email countrystitchesquiltshop@gmail.com to sign up. 3

Guest Instructors

Debra started sewing as a child and quilting as a teen. She has a Bachelor of Fine Arts Degree in graphic design. Debra worked for many years as an art director. She began designing quilt patterns and teaching in 2000. Inspired by the words of Oprah Winfrey, Debra decided to follow her passions - "quilting and design" and to "shoot for the moon". In 2006 she started her company, Zebra Patterns. Since then she has built an extensive line of patterns, laser cut silhouettes, books and a large variety of printed destination fabric stamps. Debra is also the creator of the Row by Row Experience Fabric Plates and coordinating fabrics. Learn more about her on her blog called "Shoot for the Moon".



Where Ya' Been? Workshop with Debra Gabel, from Zebra Patterns

Think Scrapbooking for quilters. It's the best way to describe this quilt banner. We are so excited to have Debra Gabel here to share her amazing artwork through her quilt "stamps". This triple mini-stamp wall hanging is a great way to commemorate a family trip. You will choose 3 pre-printed mini stamp location panels before class and then spend the day creating your memory quilt. Once you have your wall hanging pieced together you can customize it with travel memory images. The Travel Memories Imagery CD with 30+ custom Travel images and a full alphabet is included in your class kit. (Adding images is to be done at home at your leisure.)

East Lansing Tuesday September 19, 10:30 - 5

Fee: \$100 (Includes kit with 3 ministamps, fabric for front and back and Travel Memories Imagery CD.) Lunch included *Guest Instructor: Debra Gabel*



The Process of Designing with Debra Gabel

If you have ever wanted to add a creative touch to a quilt or wanted to create your own project to express a thought or idea, this workshop is for you. During this workshop you will learn how to express your own ideas and style in a small wall hanging. NO ART OR DRAWING EX-PERIENCE NECESSARY. PROMISE! Debra has written a workbook,

The Process, that guides you through creating and designing. Debra will share her tricks and techniques while demoing this amazing process. She will guide you through developing a simple concept, drawing a well composed layout and making a pattern for your own small wall hanging. Class is packed with learning and new experiences. Everyone will create their own unique mini quilt top. The class is about imagining an idea, creating a layout and pattern and letting go! You will sew your project at home.



East Lansing Sunday September 17, 12-3:45 & Monday September 18, 10:30-5 Fee: \$125 includes some supplies and lunch

Guest Instructor: Debra Gabel

Space is limited! Call ASAP and sign up now

4


National Guest Instructor

Quilted Jacket Workshop with Denise Schober



Make a one-of-akind quilted jacket with the help of National Educator Denise Schober. Denise will help you perfect your piecing skills, machine quilt like a pro, and teach you tricks for garment construction. Some piecing experience needed. Bring





<u>A Quilting Cozy Book Club - Starting in September</u>

Get ready for a year of Quilting Cozy Adventures as we embark on a book club adventure featuring a thrilling journey through this 12 book series by Carol Dean Jones. Quilt pattern included in each book.

Immerse yourself in Sarah's captivating adventures with her friends. Follow their escapades as they enjoy a quilting cruise, travel to a mountain quilt retreat, and have many other adventures and misadventures. And there's lots of quilting! Enjoy the engaging narratives, discover the joy of quilting, and connect with a community of fellow book and quilting enthusiasts. This Book Club is the perfect way to combine your love for literature and quilting, offering a year of excitement, creativity, and shared experiences.



THE MANUAL DESIGNATION OF THE PARTY OF THE P

Three Full Days of Class for Only \$100! Fee: \$100 plus supplies East Lansing Sat Nov 18, Mon Nov 27 & Tues Nov 28, 10:30-4 *Guest Instr: Denise Schober*

Call to sign up for classes... East Lansing (517) 351-2416 x 3 or 1-800-572-2031 x 3 Jackson (517) 782-7100 or 1-800-782-3830

We Will Be Closed Sundays Starting October 1st, 2023

Included in the Book Club:

- Over the course of the year you will receive each book in the series.

- Each month you will get an additional companion pattern designed and written by Karen Montgomery that coordinates with each book in the series!

- In-Store or Virtual Book Club once a month. Meet and discuss the book and quilting.

- Sign up now! Space is limited!

Monthly Book Club Fee: \$25 Includes: Monthly Book by Carol Dean Jones and the companion pattern by Karen Montgomery. You will get book 1 when you sign up.

Or pay for the whole year and get two months free: \$250

Club Dates: Saturday Sept 23, Oct 21, Nov 18, Dec 9. 2024 dates TBD (to be determined). 2-3 pm

Kits available for purchase each month for the companion patterns.

East Lansing & Jackson Classes In-Store & Virtual

Piecing Technique Classes

These classes can be taken individually or as a series.

Great for beginners or skilled piecers. **Basic Piecing**



You'll work on two basic blocks, Log Cabin and 9- Patch. Learn step-by-step how to piece precisely and press for accurate results. Beginner friendly! Fee: \$25 + supplies

East Lansing Mon Sept 25 or Oct 30,

Instr: Beverly Martin Rakowski 10:15 - 1:15 Jackson See page 8 for PAP classes.

Basic Triangles

Learn how to make accurate half square triangles (HST) and



Flying Geese blocks. HSTs are probably the most commonly used patchwork component and are often a vital part of many popular blocks. Beginner friendly! Fee: \$25 + supplies East Lansing Mon Oct 2 or Nov 6,



Instr: Beverly Martin Rakowski 10:15 - 1:15 Jackson See page 8 for PAP classes.

Sashing & Borders

What is "sashing", why and when do you need it in your quilt, how wide should it be and what color? All of these questions will be covered and many more. The methods taught in this class can be applied to any size quilt. Beginner friendly! Fee: \$25 + supplies

East Lansing Mon Oct 9, Instr: Beverly Martin Rakowski 10:15 - 1:15 Jackson See page 8 for PAP classes.

Basic Machine Quilting

Use your sewing machine to quilt your quilt. Learn and practice different methods of machine quilting on this specially designed panel. After taking this class you can move on to larger quilts. Some sewing experience needed. Must bring your sewing machine to class. Kit required. Fee: \$25, Kit Fee: \$30

East Lansing Wed Sept 20 or Mon Oct 16 or Nov 27, Instr: Beverly Martin Rakowski 10:15 -1:15

Jackson Wed Sept 27 or Mon Oct 30 or Nov 27, Instr: Sue Walz 10:15-1:15

Machine Binding Basics



Learn how to bind your quilt. Bring a baby quilt, lap quilt, wall hanging, or table runner (max. 45" x 60") to work on in class. Or just

bring fabric "sandwiches" to practice on. You will learn how to turn 90-degree corners perfectly and more. Project must be ready to bind (i.e. completely quilted). Beginner Friendly! Fee: \$25 + supplies

East Lansing Mon Oct 23, Instr: Beverly Martin Rakowski 10:15 - 1:15 Jackson See page 8 for PAP classes.

Call to sign up... East Lansing (517) 351-2416 x 3 Jackson (517) 782-7100

Kids Parents & Grandparents Gifts Make a gift for a parent, grandparent, or friend. No experience needed.

Ages 8 & Up.

National Sew a Jelly Roll Day

Saturday, September 16th is National Sew a Jelly roll day. Join us to make any jelly roll quilt you desire. Get your jelly roll and pattern and spend the day with fellow quilters and work on creating your one of a kind quilt.

One lucky attendee will win a Jelly Roll!!

Fee: \$5

Sign Up and reserve a space in our classroom to sew with friends! East Lansing: Sat Sept 16, 10:15 - 3:15, 517-351-2416 ext 3 Jackson: Sat Sept 16, 10:15 - 3:15, 517-782-7100

Take A Stand Tote

After taking the Clam Zippered Pouch you will be ready for the Stand-up tote. It has an easy-to-install zippered top that opens wide for easy access to the contents. It also has an adjustable, detachable carrying strap and plenty of room for supplies and more. Two zippered pockets on the outside of the tote and two inner mesh pockets keep everything organized and easy to view.



Some sewing experience needed.

Fee: \$45 plus supplies East Lansing Friday, Oct 27 Guest Instr: Jan Lopresto 10:15 - 3:15

Sew with Friends

Join your friends at Country Stitches to sew for the day! Bring a project and your sewing machine. Sign up now, spots fill fast.

Fee: \$5 (No instructor)

East Lansing Sat Sept 16 or Sept 30 or Fri Oct 20 or Sat Nov 11 or Dec 16

Jackson Sat Sept 16 or Sept 30 or Oct 14 or Oct 28 or Nov 25 or Dec 16

Clam Up Bag

Easy and fun to make, this bag comes in 5 sizes and is perfect for storing sewing supplies, makeup, tech gear and more! Learn how to quilt your fabric to use for the bag and how to insert a zipper. This is a

beginner friendly project. Fee: \$30 plus supplies East Lansing Friday Oct 6



Fee: \$40 includes supplies & gift wrap

East Lansing Sat Dec 2 Instr: Sue Schnackenberg 10:15 - 1:15

Guest Instr: Jan Lopresto 1:30-4:30

Kids Classes

If you have a few kids who want to learn to sew, call us at East Lansing or Jackson, and we'll work with you to get a class scheduled ! East Lansing: 517-351-2416 ext 3 Jackson: 517-782-7100





T-Shirt Quilt Prep Class - Beginner

Bring all the T-Shirts you might want in your quilt. You will learn how to choose and prepare your T-Shirts for your quilt during this class. After your T-Shirts are "prepped" and ready to be made into a quilt, sign up for a Pick Any Project clss. See page 8. EL: Bev and Mary Anne teach T-Shirt Quilts; Jax: Gail and Sue teach T-Shirt Quilts. **Fee:** \$25 plus supplies

East Lansing Mon Sept 25, 2-5 or Mon Nov 20 10:15-1:15

Instr: Beverly Martin Rakowski

Jackson Thurs Sept 21, Instr: Gail Maybee 10:15-1:15

T-Shirt Ouilt Class

Fee: \$45 plus supplies

5

East Lansing Sat Sept 30 or Oct 21 or Nov 4, Instr: Beverly Martin Rakowski 10:15-3:15

Jackson Sat Sept 30 or Oct 21 or Nov 18, Instr: Gail Maybee 10:15-3:15

Quilt Show Specials

Husqvarna

VIKING

VIKING

Jade 20

A fantastic sewing machine with great features and modern design all in one. The machine of your dreams when you want your personality to shine through.

- Large sewing space
- 8" to the right of the needle
- Sewing Guide in the lid
- Designer Accessory Compartment
- Start/Stop Function
- More than 80 7mm wide stitches
- Seven Snap-On Presser Feet included
- Speed Control



Sale ^{\$}449.99 Save ^{\$}350

Husqvarna

VIKING

Designer SapphireTM 85

The HUSQVAR-NA[®] VIKING[®] D E S I G N E R SAPPHIRE[™] 85 sewing and embroidery machine will inspire you to settle into your



favorite nook and create the next chapter of your sewing story. With many industry-leading features, you'll be captivated by its advanced technology.

- EXCLUSIVE SENSOR SYSTEM[™]
- mySewnetTM Enabled
- deLuxe[™] Stitch System
- 680 Stitches & Over 620 Embroidery Designs
- Large 8" Color Touch Screen
- Packed with accessories: 13 presser feet, a Straight Stitch Plate with Sensor, and a Hard Case for safe storage
- Compatible with the optional Multi-Function Foot Control

48 Months Interest Free Financing*

* When you use your Synchrony Home Design Card. Equal monthly payments required.

Husqvarna

New Sale Price \$7,499.99 with Trade-in Save \$3500

IKING

Husqvarna



With the exclusive SEW-ING ADVISOR[®] feature providing expert guidance in your sewing situation, a large 200mm sewing space, a mono-



chrome touch screen, plenty of programming possibilities and memories, and 200 beautiful stitches, the HUSQVARNA VIKING[®] OPAL[™] 670 sewing machine not only takes your joy of sewing to a whole new level - it lets you go from good to great!

with trade-in

Sale

\$1,299.99

Husqvarna

VIKING



If you are sewing on a mechanical machine or an older computerized model, you are missing out on the benefits of modern technology. Our OPALTM computerized sewing machines are extra-efficient with loads of built-in



assistance to change the way you sew for the better! Let your Husqvarna Viking® OPALTM sewing machine focus on delivering the best results while you relax and focus on the joy of sewing!



PFAFF Creative Icon 2

Topaz 50

It's magical the way sewing plus embroidery turns something ordinary into something extraordinary. With the DESIGNER TOPAZ[™] 50 sewing and embroidery machine you also get the advantage of built-in assistance and time-savers to help you bring your ideas to life. Push your creativity to a completely new level. Expect fabulous sewing and remarkable embroidery!

- Interactive Color Touch Screen
- Large Embroidery Area up to 14 1/4" x 8"
- Large Sewing Surface almost 10"
 EXCLUSIVE SENSOR SYSTEM[™] Technology



Sale \$3,349.99 with Trade-in

36 Months Interest Free Financing

* When you use your Synchrony Home Design Card. Equal monthly payments required. Retail: \$19,999.99 Get \$3000 to \$6000 for Qualified Tradein Plus...Up to 60 Months Interest Free Financing*

Free Luggage \$799 Value



* When you use your Synchrony Home Design Card. Equal monthly payments required.

Quilt Show Specials



next artistic journey. • PFAFF Color Touch Screen

be inspired to take on your

- Large Sewing Space
- Bobbin Thread Sensor
- The Original IDTTM System
- Automatic Presser Foot Lift
- 274 Stitches
- LED Illuminated Workspace
- Built-in Needle ThreaderSensormatic Buttonholes



Sale \$3,399.99

with Trade-in

* When you use your Synchrony Home Design Card. Equal monthly payments required.





of this sophisticated and

• PFAFF[®] Color Touch

• Large Sewing Space

• The Original IDTTM System

• Exclusive PFAFF[®] Stitch

• Exclusive Stitch CreatorTM

robust machine.

Techniques

Screen

Performance Icon

- The Original IDTTM System for perfect sewing
- Largest working area at 12.2" width and 5.1" height
- Multi-touch tablet-screen with swipe, pinch and zoom functions
- Innovative lighting designed for the brightest work space and the most even light disbursement
- Automatic needle threader
- Strongest needle piercing power, ideal for thicker and multi-layered fabrics
- Exclusive ActivStitchTM system for ideal thread portioning
- Exclusive stitch technique Triple Ribbon Stitches (10)
- Exclusive stitch technique Floating Stitches (23)

36 Months Interest Free Financing*

* When you use your Synchrony Home Design Card. Equal monthly payments required.



Open Stock Quantity Sale \$6,499.99 or New - Sale \$7,299.99 with Trade-in

7

Pick Any Project: Quilting, Bags, Garments & More!

Choose any project from page 8 or 9 or any sample you see in either East Lansing or Jackson to make in class. Then, choose the date and location from the lists below. (10% off all non-sale product purchased for Country Stitches classes.)

East Lansing Call 517-351-2416 x 3	10:15am-1:15pm Fee: \$25 + supplies	2pm-5pm Fee: \$25 + supplies	6pm-8:45pm Fee: \$25 + supplies	10:15am-3:15pm Fee: \$45 + supplies
Beverly Martin Rakowski Teaches Quilting, T-Shirt Quilts		Monday, Sept 25 or Oct 2 or Oct 9 or Oct 16 or Oct 23 or Oct 30 or Nov 6 or Nov 20 or Nov 27		Saturday Sept 30 or Oct 21 or Nov 4
Mary Anne Koutsouvilis Teaches: Bags, Clothing, Quilting, T-Shirt Quilts	Thursday, Sept 7 or Sept 14 or Sept 21 or Oct 5 or Oct 12 or Oct 19 or Oct 26 or Nov 2 or Nov 9 or Nov 16 or Nov 30 or Dec 7 or Dec 14 Saturday Sept 16 or Oct 14 or Nov 18 or Dec 9		Stop in and see over 100 projects you can make in our classes!	
Sue Schnackenberg Teaches: Bags & Clothing	Wednesday, Sept 27 or Oct 4 or Oct 18 or Oct 25 or Nov 1 or Nov 8 or Nov 15 or Nov 29 or Dec 6	Wednesday, Sept 20 or Sept 13 or Sept 27 or Oct 4 or Oct 11 or Oct 18 or Oct 25 or Nov 1 or Nov 8 or Nov 15 ot Nov 29 or Dec 6 or Dec 13	Wednesday Aug 30	Saturday, Sept 23 or Oct 7 or Oct 28 or Nov 11

Jackson Call 517-782-7100	10:15am-1:15pm Fee: \$25 + supplies	10:15am-3:15pm Fee: \$45 + supplies	Pick Any Project
Gail Maybee Teaches: Bags, Clothing, Quilting, T-Shirt Quilts	Thursday, Sept 7 or Sept 14 or Sept 21 or Sept 28 or Oct 5 or Oct 12 or Oct 19 or Oct 26 or Nov 2 or Nov 9 or Nov 16 or Nov 23 or Nov 30 or Dec 7 or Dec 14 or Dec 21 or Dec 28 or Jan 4	Saturday, Sept 30 or Oct 7 or Oct 21 or Nov 4 or Nov 18 or Dec 2 or Dec 16 or Jan 6	Classes: Choose ANY Quilting, Sewing, Machine Embroidery, etc. proj- ect that you'd like to make. Call us and
Sue Walz Teaches: Bags, Clothing, Quilting, T-Shirt Quilts	10% Off All Class Supplies	Saturday, Sept 23 or Oct 28 or Nov 25 or Dec 23	we'll find a date that works for you to take a class.

NEW! Use our AccuQuilt Cutting Machines in Class to cut strips and squares for your project during class. Ask for details when you sign up for classes.

<u>11 Strip Mini Tote</u> Skill Level: Confident Beginner **1 Three-Hour Class** *Use our AccuQuilt machine to cut your fabric in class!





Braid Table Runner Skill Level: Beginner 1 or 2 Three-Hour Class(es) **Kits available**



Camden Bag or Bowl Skill Level: Beginner 1 or 2 **Three-Hour** Class(es) *Use our AccuQuilt machine to cut your fabric in class!





Echo Quilt Skill Level: Confident Beginner 1 or 2 Three-Hour Class(es) **Kits available**



LOL Quilt Skill Level:

Beginner 1 or 2 Three-Hour Class(es) **Kits available**

NEW Quilt As You Go Christmas Stocking Skill Level: Beginner 1 Three-Hour Class *Use our AccuQuilt machine to cut your fabric in class!



8

Colorful Quilt Skill Level: Confident Beginner 1 or 2 Three-Hour Class(es) Kits available

Easy Does It Bag Skill Level: Confident Beginner 1 or 2 Three-Hour Class(es) **Kits available**



NEW Fall Wreath Wall Hanging Skill Level: Confident Beginner **2** Three-Hour Classes **Kits available**

> **NEW Halloween Panel Quilt** Skill Level: Beginner **1 Three-Hour Class Kits available**

Call to sign up... East Lansing (517) 351-2416 x 3 Jackson (517) 782-7100

East Lansing & Jackson Pick Any Projects, Any Date In-store & Virtual Classes are \$25 to \$40 plus supplies, see page 8 for dates



NEW Hope, Strength, Love **Quilt** Skill Level: **Confident Beginner** 1 or 2 Three-Hour Class(es) **Kits available**

NEW Pixie Dust <u>Quilt</u> Skill Level: **Confident Beginner** 1 or 2 Three-Hour Class(es) **Kits available**





Reclaimed Wood Cross Skill Level: **Confident Beginner** 1 or 2 Three-Hour Class(es) **Kits available**



Jelly Roll Rugs - Oval, Round, Square or Rectangle Skill Level: Beginner 1 or 2 Three-Hour Class(es) *Use our AccuQuilt machine to cut your fabric in class!



NEW Poncho for Rain or Cold Skill Level: Beginner **1** Three-Hour Class Laminated fabric available at Country

NEW Rope Bowls & Baskets Skill Level: Beginner 1 or 2 Three-Hour

Class(es)





NEW Scalloped Bags Skill Level: **Confident Beginner** 1 or 2 Three-Hour Class(es) **Kits available**

NEW Shaggy Chic Pillows and Rugs Skill Level: Confident Beginner 1 or 2 Three-Hour Class(es)



Kaleidoscope Bag Skill Level: Beginner **2** Three-Hour Classes



Maple Stars Quilt Skill Level: Beginner 1 or 2 Three-Hour Class(es) Kits available

Midsummer Night's Wreath Ouilt Skill Level: Intermediate **2** Three-Hour Classes **Kits available**





NEW Quilt As You Go Cosmetic Bag Skill Level: Confident Beginner 1 or 2 Three-Hour Class(es) *Use our AccuQuilt machine to cut your fabric in class!



NEW The Treat Trail Skill Level: Confident Beginner 2 Three-Hour Classes Kits available



Stitches

Skill Level: Confident Sewer **Multiple Three-Hour** Classes Poppins, Little Poppins, & Mini Poppins Kits available for Min **Poppins**

Poppins Bags

NEW R is for Rainbow Skill Level: Confident Beginner **1** Three-Hour Class Kits available



Bag 2.0 Skill Level: Intermediate **2** Three-Hour Classes



Pillows & Placemats

Skill Level: Confident Beginner **Three-Hour Class** Jelly Roll Friendly *Use our AccuQuilt machine to cut your fabric in class!

See pages 12, 13 & 14 for more classes!

9

Wild Shadow Boxes **<u>Ouilt</u>** Skill Level: Confident Beginner 1 or 2 Three-Hour Class(es) **Kits available**



Laurastar Lift Plus Ultimate

The Lift Plus has all the features of the original Lift (steams, irons, and purifies) PLUS more: the revolutionary pulse steam to ensure optimal amount of steam for perfect results and the active 3D soleplate which straightens the fabrics as the iron and steam glide over the fabric. Retail \$1099.99

Sale 20% Off



Laurastar Lift Iron

Laurastar's first portable 3-in-1 steam generator, the Laurastar Lift: irons, steams and purifies your fabrics. With a unique design and exceptional steam, ironing becomes easier.



Retail \$899.99 **Sale 20% Off**

10

Baby Lock Quilt Show Speicals



baby loc

FOR THE LOVE OF SEWING

Only

NEW! Altair 2

Working as both an embroidery and a sewing machine, Altair 2 is packed with power and technology allowing your creative side to take control. With IQ Technology®, you can seamlessly transfer images to your machine from your smart device using the IQ Intuition Positioning® App for perfect design placement in the hoop or design creation in IQ Designer.





Unleash your inner artist! The Baby Lock Meridian 2 embroidery machine will inspire you to unlock your artistry and creative possibilities. It features a myriad of stitch options to customize your design and IQ Technology® that allows you to wirelessly transfer images to your machine from your smart device using the IQ Intuition Positioning® App for perfect design placement in the hoop or design creation in IQ Designer.



Solaris

Vision

Altair & Meridian FOR THE LOVE OF SEWING **Upgrade Kit**

This new upgrade kit takes your Altair and Meridian to a new level and gives the same features as the Altair 2 and Meridian 2. The upgrade kit brings your machine to a true state-of-the-art status with features such as, 2-point laser positioning, matrix copy, embroidery couch-

(baby loci

Introductory Special!



See Store for Details



The future of creativity has arrived with the Solaris Vision sewing, embroidery, and quilting machine. The Solaris Vision's built-in IQ Visionary® Projector vividly displays stitches and embroidery designs on your fabric for perfect placement. Choose from numerous built-in designs or use the IQ Designer and IQ Intuition Positioning® to create your own designs by drawing, scanning or wirelessly transmitting. Make your quilting visions a reality using the large 10-



East Lansing & Jackson Clubs

Embroidery Club/Embroidery PAP

For owners of a Husqvarna Viking, Pfaff, Baby Lock or Bernina Embroidery Machine.

September - Petite Table Toppers: Embroider 5 festive table toppers. They feature bats, ghosts, and fun Halloween sayings. Must bring your Embroidery Machine. Fee: \$25 each month + supplies.

Jackson Wed Sept 20, Instr: Jackie Potes 10:15-1:15

October - Amelie Scott Edge to Edge Quilting: Learn how you





can use your embroidery machine for quilting. Must bring your Embroidery Machine. Fee: \$25 each month + supplies.

Jackson Wed Oct 18, Instr: Jackie Potes 10:15 - 1:15

November - Gift Jar Collection:

Learn to make jar tops, tags, and jar wraps. You will use stabl-stick tear away and wash away stabilizer. Must bring



your Embroidery Machine. Fee: \$25 each month + supplies. Jackson Wed Nov 15, *Instr: Jackie Potes*

10:15 - 1:15

Software Club

<u>September-Luggage Tags</u>: Learn how to make a luggage tag in your software. You will use your creativity and decorative stitches or embroidery designs. Class Fee: \$30

Jackson Wed Sept 6, Instr: Jackie Potes 2 - 5

October- Encored Elegance: We will edit a design to create seven new elements, then use Encore to build a lrger deisng that would work well as a table topper. Class Fee: \$30

Jackson Wed Oct 4, Instr: Jackie Potes 2 - 5

November - Projection in the hoop - Wizard: Lean to use the Projection in the Hoop in the wizards. Make a phone case cover in the hoop. Class Fee: \$30

Jackson Wed Nov 1, Instr: Jackie Potes 2 - 5

Call to sign up for these classes... East Lansing

(517) 351-2416 x 4 or 1-800-572-2031 x 4 Jackson

(517) 782-7100 or 1-800-782-3830

Kevin's Club In-Store FREE!

Kevin was a national educator for Husqvarna Viking, Pfaff, and Bernina for many years and taught throughout the country. Come and see ways to make your quilting and sewing easier and more creative.

Kevin's passion is to help students use their sewing machines to it's fullest.

<u>September- Pressing Options:</u> Come see all the options and techniques for pressing your quilts, blocks, garments, and applique. Kevin will show many techniques and tools for you to see. Fee: FREE!



2

East Lansing Thurs Sept 21, Instr: Kevin Conley 10:15

Software Owners Classes

Each of our Software Owners Classes are a different segment of the Premier Plus 2 or mySewnetTM Software. You do not need to take them in any order and you can join at any time.

East Lansing Tuesday Sept 5 or Oct 3 or Nov 14 or Dec 5 *Instr: Jackie Potes 2-4*

Jackson Wednesday Sept 6 or Oct 4 ot Nov 1 or Dec 6 Instr: Jackie Potes 10:15-1:15

Classes are FREE for anyone who purchased their software from CS.

East Lansing & Jackson Machine Embroidery Pick Any Projects

Do you want to make an embroidery project but not sure how to get started or have you started an embroidery project and need help finishing it? If you are having a problem with either of these, sign up for these Pick A Project classes.

East Lansing

Nicole Kittle - Teaches Machine Embroidery Friday (10 - 4) Fridays Sept 22 or Oct 10 or Nov 3 or Dec 8 Fee: \$50 plus supplies

Fee: \$50 plus supplies

Jackson

Jackie Potes - Teaches Machine Embroidery (10:15 - 1:15) Wednesday Sept 20 or Oct 18 or Nov 15 or Dec 20 Fee: \$25 plus supplies

Most Three-Hour Classes are ^{\$}25 plus supplies

Husqvarna Viking Epic/Epic 2 Club

Come join Nicole in East Lansing or Jackie in Jackson for this club that will focus on more advanced features of your Epic or Epic 2 in sewing and embroidery. Each month's club will be a hands-on demo or project. Here are a few of the projects and skills you will learn:

•September: Welcome Sign

- •October: Yarn/Fabric Scarf in Embroidery
- •November: Bobbin work triangle bag or heart pin cushion
- Using your machine accessories and specialty feet
- Precise Positioning and Design Placement using the Viking App
- Getting your Embroidery Designs to your Embroidery Machine
- How to use all those accessories you have purchased for your sewing machine Class Fee: \$25

East Lansing Fri Sept 15 or Oct 6 or Nov 17, *Instr: Nicole Kittle 10:15-1:15* **Jackson** Fri Sept 15 or Oct 6 or Nov 17, *Instr: Jackie Potes 10:15-1:15*

Pfaff Icon Club

Come join Nicole in East Lansing or Jackie in Jackson for this club that will focus on more advanced features of your Icon in sewing and embroidery. Each month's club will be a hands-on demo or project. Here are a few of the projects and skills you will learn:

- September: Welcome Sign
- October: Yarn/Fabric Scarf in Embrioidery
- December: Bobbin work triangle bag or heart pin cushion
- Using your machine accessories and specialty feet
- Precise Positioning and Design Placement using the Pfaff App

-12:13

October - Quick Gifts for the Holidays: Get ideas for



quick gift projets and get a head start on all your holiday sewing.

Fee: FREE! East Lansing Tues Oct 24, Instr: Kevin Conley 2-4

November- Machine Maintenance: Come and learn how to do basic maintenance on your machine. Kevin will show tips, tricks, and tools to keep you machine working its best.

Fee: FREE!

East Lansing Thurs Nov 16, *Instr: Kevin Conley* 10:15 - 12:15

December- All New Products from Conventions and Market: Kevin will go through all the new and exciting products from conventions and quilt market! See what is new in the world of sewing, embroidery, and quilting! Fee: FREE!

East Lansing Tues Dec 5, Instr: Kevin Conley 2-4

- Getting your Embroidery Designs to your Embroidery Machine
- How to use all those accessories you have purchased for your sewing machine Class Fee: \$25

East Lansing Fri Sept 15 or Oct 6 or Nov 17, *Instr: Nicole Kittle 2-5* **Jackson** Fri Sept 15 or Oct 6 or Nov 17, *Instr: Jackie Potes 2-5*

Learn How To Use Your Machine

Any Make Any Model Sewing Machine

If you bought your sewing machine elsewhere and didn't get any training, this is the class for you. Bring any make or model basic sewing machine and learn the basics: threading, winding a bobbin, basic maintenance and more. You'll also learn about threads and needles. All are welcome. Fee: \$25



East Lansing Wed Sept 13 or Oct 11 or Nov 8 or Dec 13, *Instr: Sue Schnackenberg 10:15-1:15*

Jackson Tues Sept 19 or Oct 17 or Nov 21 or Dec 19, Instr: Kevin Conley 10:15-1:15



EXPERIENCE THE JOY OF CREATIVITY™

Nicole's Pick A Project Club

Come join Nicole each month and work on a Kimberbell or OESD project that you have started and want some help finishing. Or are you ready to start a new project or quilt? No matter what you are doing, Nicole is here to help you.


Class Fee: \$50 each month **East Lansing** Fri Sept 22 or Oct 10 or Nov 3 or Dec 8, *Instr: Nicole Kittle 10 - 4*

> *Falling for Autumn* Embellishment Kits Available



Kimberbell Cuties We will feature one in each month of the year.

2 Day Retreat!



At this 2 Day Event, you'll create spook-tacular gifts and decor using your embriodery machine.

accuquilt New! AccuQuilt Club

Have you been wanting to learn how to use your AccuQuilt cutter, dies, or cubes? Or how to get more out of your AccuQuilt cutter? Then come to our AccuQuilt Club! Kevin will show a new pattern each month, demonstrate how to get the most out of your dies, and how to use the AccuQuiltcubes. Each month will feature a different pattern and technique.

Fee: \$10, includes pattern shown in Club East Lansing Thurs Sept 28 or Oct 26 or Nov 16 or Dec 14 Instr: Kevin Conley 2 - 5 pm or 6:45 - 8 pm



KMBERBELL® DIGITAL DEALER EXCLUSIVES

Come join Nicole or Jackie in the Kimberbell Club each month and get the design to make that month's project and watch the PowerPoint to learn the technique for that month's project. Here are a few of the techniques you will learn throughout the year: Piecing in the Hoop; Creating fringe; Adding background quilting; Completing projects in-the-hoop; Adding appliqué and embellishments; Creating dimensional houses; Stitching on Kimberbell Blanks; Making cinch sacks in-the-hoop; Using Flexi Foam and other Kimberblanks; Installing a zipper in-the-hoop; Learning how to multi hoop and more! Kits available for all projects.

September - Fall Lumbar Pillow:

Fee: \$10, includes exclusive design and instruction, Kits for the project will be available for purchase **East Lansing** Wed Sept 20, *Instr: Nicole Kittle* 2-3:30



Jackson Wed Sept 20, Instr: Jackie Potes 2-3:30

The Spooky Spider Jar Topper, Hocus Pocus Gift Pocket, and Treats for my Boo Tote are the three projects you will make during the event.

This event is enjoyable for everyone! All projects are made in 4x4 and 5x7 hoops!

This is a two-day event. Must bring your embroidery machine to class. **East Lansing** Friday, September 8, 10 - 5 & Saturday, September 9, 10 - 4 **Fee:** \$179.99 (includes kit and lunches) *Instr: Nicole Kittle*





October - Dimensional Halloween Bat Jar Topper: Fee: \$10, includes exclusive design and instruction, Kits for the project will be available for purchase





East Lansing Wed Oct 18, Instr: Nicole Kittle 2-3:30 Jackson Wed Oct 18, Instr: Jackie Potes 2-3:30

November - Pinapple Crossbody Bag:

Fee: \$10, includes exclusive design and instruction, Kits for the project will be available for purchase **East Lansing** Wed Nov 15, *Instr: Nicole Kittle 2-3:30* Jackson Wed Nov 15, *Instr: Jackie Potes 2-3:30*

December - Christmas House Gift Box:

Fee: \$10, includes exclusive design and instruction, Kits for the project will be available for purchase **East Lansing** Wed Dec 20, *Instr: Nicole Kittle 2-3:30* **Jackson** Wed Dec 20, *Instr: Jackie Potes 2-3:30*



East Lansing & Jackson Classes In-store & Virtual

Poncho for Rain or Cold

This is a great beginner sewing project. Create a useful, warm poncho from 2.5 yds of fleece or a rain poncho from water repellent fabric. Options for the poncho include a large hood or cowl collar and a hand warmer pocket. Make this poncho in school colors for teens or adults. It's perfect for Soccer Moms too. You really can complete the poncho in 90 minutes. There are no fitting challenges. (Water Repellent fabric sold at Country Stitches.)



Fee: \$25 plus supplies

East Lansing Wed September 13, 2-5 or Oct 18, 10:15-1:15 or 2-5 *Instr: Sue Schnackenberg*

If this date does not work, it can also be taken as a PAP class. See possible dates on page 8.

Rope Bowls & Baskets: Beginner

Join the craze of rope bowl making! Students will learn the basic techniques while creating their own one of a kind bowl. Once you have learned the technique you can make any project from the variety of patterns and books we carry. All your machine has to do is sew through the cotton rope and do a zig-zag. Or borrow one of our machines if you don't have one.

Fee: \$25 for 3hr class, \$45 for 5hr class plus supplies
East Lansing Thurs Sept 14th or Thurs Nov 2nd or Sat, Oct 14th
Instr: Mary Anne K. 10:15 - 1:15, \$25
East Lansing Sat Sept 23 Instr: Sue S. 10:15 - 3:15, \$45
East Lansing Wed Oct 4th, or Wed Dec 6th, Instr: Sue S 10:15 - 1:15, \$25

If this date does not work, it can also be taken as a PAP class. See possible dates on page 8.



Quilt As You Go Christmas Stocking

AccuQuilt and Quilt As You Go have teamed up and now you can use our AccuQuilt machines to cut your fabric for this project during class. Quilt up a holiday stocking in no time. The stocking design is printed on the batting so all you have to do is line up your fabric and sew.

Fee: \$25 plus supplies

East Lansing Thurs Nov 16th, Instr: Mary Anne 10:15-1:15

If this date does not work, it can also be taken as a PAP class. See possible dates on page 8.



Cosmetic Bags - Quilt As You Go

AccuQuilt and Quilt As You Go have teamed up and now you can use our AccuQuilt machines to cut your fabric for this project during class. The Quilt



As You Go Zippered Cosmetic Bags which includes presewn zippers and printed batting for 2 bags – one large and one small. Featuring the new Zippity-Do-DoneTM "tuck and sew" zipper solution. Large bag measures $13in \times 9in \times 4in$ and the small bag measures $9in \times 5in \times 3in$ when finished. Fee: \$25 plus supplies

East Lansing Thurs Sept 21st or Nov 9, *Instr: Mary Anne* 10:15 - 1:15

If this date does not work, it can also be taken as a PAP class. See possible dates on page 8.

State of Michigan Pride Banner Laser Cut Applique Kit Finished Size 9" x 36"

It would be great as a wall hanging or pillow or as part of a larger quilt. Kit includes Pre-fused laser cut applique, background and binding fabrics, layout diagram, and pattern peices if you want to use your own fabrics! These kits would also make a great gift for the holidays!



Learn to Sew & Make Great Projects

Make a Pillowcase

Journey into successful sewing with Sue! Develop essential skills as you create

exciting projects and start sewing with confidence! Sue is an expert sewer and teacher. All ages (9-99) can take this class. This is a great class for all skill levels. Bring your sewing machine. If you do not have a sewing machine, you can borrow one from Country Stitches (limited available). Fee: \$25 plus supplies

East Lansing Wed Sept 27 or Oct 25 or Nov 29, *Instr: Sue Schnackenberg 10:15-1:15*



Simple Elegant Tee Made with Sewing Machine

Learn how to determine the correct size for you and get comfortable working with a clothing pattern. Choose from three different sleeve styles included in the pattern: kimono, cap, and dolman; two neckline

options: scoop and v-neck; and three interchangeable lengths. Pattern includes Women's sizes 8 through 24. Bring your sewing machine. Must have some sewing experience.

Fee: \$45 plus supplies East Lansing Sat October 28 Instr: Sue Schnackenberg 10:15-3:15



Pillow With Flange and Zipper



This is a great class for anyone starting on their sewing journey and will give you the skills to make more fun and easy to make projects. You will make a pillow cover and learn how to sew flange edges and finish it with a zipper. **Fee:** \$25

East Lansing Wed Nov 1, *Instr: Sue Schnackenberg 10:15-1:15* If this date does not work, it can also be taken as a PAP class. See possible dates on page 8.

Shaggy Chic Pillows & Rugs

Use scraps or fat quarters to make these fun pillows and rugs. For intense colors choose batiks that are the same color on both sides. For softer colors use any cotton fabrics since the wrong side will show and look washed out. Fee: \$25 plus supplies East Lansing Wednesday Sept 20 or Nov 15 Instr: Sue Schnackenberg, 2-5

If this date does not work, it can also be taken as a PAP class. See possible dates on page 8.



Halloween Costume Making

If you need help making a costume for Halloween or for any other reason then this class is for you. Sue is an expert at sewing and has made 100's of costumes for family, church plays and friends. She will help you take a pattern and make it a one-ofa-kind costume while sharing her sewing tips and tricks. Bring the pattern, fabrics and supplies needed and Sue will help you make your costume.

Fee: \$45 plus supplies East Lansing Sat October 7, Instr: Sue Schnackenberg 10:15-3:15

Save the Date! Quilt-A-Thon: Friday Jan 5 & Saturday Jan 6, 10-4 East Lansing and Jackson Volunteer to Make Quilts!

Juki Quilting Machines



One of the worldwide leaders in sewing machine technology, Juki began making machines in 1947. We are proud to be able to offer high-quality machines like these for sale.

- Color LCD Touch Screen
- 18" long x 10" high Large Workspace
- Built-in Stitch Regulator
- Built-in Bobbin Winder
- Automatic Needle Positioner
- Adjustable Front Handle Bars
- Directional Bright LED Lighting
- Ergonomically Positioned Auxiliary Hand Wheel
- Solid Steel Heavy Duty Frame Quick Release Bar System, Adjustable Height, Optional 2' Extension
- Automatic Thread Trimmer

60 Months Interest Free Financing Available*

* When you use your Synchrony Home Design Card. Equal monthly payments required.

Starting at ^{\$}176.65 a month JUKI's home sewing machines built with the industrial sewing machine technology with world's market leader. The JUKI SmartStitch will boost your creativity and lift your artistry to greater heights! • JUKI's First: Image Sensor Based

- Stitch Regulator
- Four Stitch Modes
- Large quilting space 18" long by 10" high
- Built-in bobbin winder
- Ruler-Compatible Standard Presser Foot
- Large Color LCD Touch Screen
- Ergonomically Positioned Auxiliary Hand Wheel At Deep Discounts
- Bobbin Estimate Settings
- Switchable Foot Controller Function

Plus...60 Months

Interest Free Financing*

* When you use your Synchrony Home Design Card. Equal monthly payments required

Open Stock and Used Sit Down Quilters Available At Deep Discounts

New From Bernina







16

Quilt Show Specials

b64 bernette **AIRLOCK Serger** SWISS DESIGN

The overlocker with an air threader to automatically thread the loopers. It's never been so easy to get started. The b64 AIRLOCK has even more to offer: the freearm makes it easy to sew sleeves and cuffs. You will love the large work surface to the right of the needle and the slide-on table. 5 LEDs en-



Sale \$1299.99

Reg. \$1749.99

sure the working area is brightly lit. The presser foot can be lowered and temporarily raised using the bernette Free Hand System, so that your hands remain free to guide the fabric. With 16 different stitches to choose from and a sewing speed of up to

1300 stitches per minute, you will finish your project in no time!



BERNINA L890 Serger

- One-Step Bernina Air Threader
- Outstanding Overlock and Coverstitches
- Perfect Seams due to Total Stitch Control

Only \$6,499.99 With Trade in



575



The Triumph conquers serging

in a way you never thought possible thanks to RevolutionAir threading. Thread the loopers with just the touch of a button and then thread the needles automatically with the touch of another button! You'll have more time to focus on your creativity than worrying about setting up your machine. The Triumph also has all the features you've come to expect from Baby Lock Sergers that make all your creative dreams a reality.



New- \$5,999.99 with Trade-in Save \$1500

The PFAFF® admireTM and 7000 one-touch air-threading coverlock machine has great ease-of-use features and provides beautiful results. With all of the premium capabilities you want in a top-ofthe-line coverlock, it's the perfect complement to your sewing machine.

admireTM air 7000

- One-Touch Electronic Air-Threading Loopers
- 26 Stitches 5/4/3/2 thread stitch capability
- Color Touchscreen
- Exceptional Lighting
- Free Arm
- Knee Lift
- Extension Table Included



Septemb Sunday	er Monday	Tuesday	Wednesday	Thursday	Friday	Saturday
3 EL: Open 12-4 Jax:	Monday 4 Labor Day EL: Open 12-4 Jax: Open 12-4	5 EL Viking/Pfaff Owner Week 1 am EL Software Owner aft	 6 Jax Software owner am Jax Software Club aft 	 7 EL PAP All Projects am Jax PAP All Projects am 	8 EL 2-Day Treats for My Boo 10-4	9 EL 2-Day Treats for My Boo 10-4
Closed						
Sunday 10 EL: Open 12-4 Jax: Closed	Monday 11	Tuesday 12 EL Juki Owner aft EL Viking/Pfaff owner week2 am	Wednesday 13 EL Poncho Class aft EL PAP Sewing & Garment Projects aft EL Any Make Any Model am EL Tshirt Prep Class am Jax Serger Owner week1 aft/eve	Thursday 14 EL Fabric Rope Bowl Class am EL PAP All Projects am	Friday 15 EL Epic Club am EL Icon Club aft Jax Epic Club am Jax Icon Club aft Jax Baby Lock Owner Week1 aft	Saturday 16 EL & Jax National Sew a Jelly Roll Day EL & Jax Sew with Friends 10:15-3:15 EL PAP All Projects 10:15-1:15
Sunday 17 EL: The Process of Designing with Debra Gabel 12- 3:45 Jax: Closed	Monday 18 EL The Process of Designing with Debra Gabel 10:30-5 JaxViking/Pfaff Owner Week1 aft/eve	Tuesday 19 EL Where Ya Been Workshop 10:30-5 EL Viking/Pfaff owner week 3 am Jax Any Make Any Model Mach am Jax Juki Own aft	Wednesday 20 EL Basic Machine Quilting am EL PAP Sewing & Garment Projects aft EL Shaggy Chic Pillow aft EL Kimberbell Club 2pm Jax Embroidery Club am Jax Kimberbell Club 2pm Jax Serger Owner week2 aft /eve	Thursday 21 EL PAP All Projects am EL QAYG Cosmetic Bag am EL Serger Owner aft/eve EL Kevins Club am Jax PAP All Projects am Jax Tshirt Prep Class am	Friday 22 EL Kimberbell/PAP 10-4 EL Bernina Owner Week1 aft EL Baby Lock Owner week1 am Jax Baby Lock Owner Week2 aft	Saturday 23 EL Ann's Happy Hour 10:30-12:30 (also virtual) EL Book Club 2pm EL PAP Sewing&Garment Projects 10:15-3:15 EL Fabric Rope Bowl am Jax PAP All Projects 10:15-3:15 Jax Anns Happy Hour 10:30 -12:30 (also Virtual)
Sunday	Monday	Tuesday	Wednesday	Thursday	Friday	Saturday
24 EL: Open 12-4 Jax: Closed	25 EL Basic Piecing am EL PAP Quilting & T-Shirt Quilts aft Jax Viking/Pfaff Owner Week 2 aft/eve	26 EL Viking/Pfaff Emb Own week1 am	 27 EL Learn to Sew Pillowcase am EL PAP Sewing & Garment Projects am/aft Jax Basic Mach Quilting am 	28 EL AccuQuilt Club aft/eve EL Serger Owner week2 aft/eve Jax PAP All Projects am	29 EL Bernina Owner week2 aft EL Baby lock Owner week2 am Jax Baby Lock Emb aft	30 EL Make a Tshirt Quilt 10:15-3:15 EL PAP Quilting 10:15-3:15 Jax Make a Tshirt Quilt 10:15-3:15 Jax PAP All Projects 10:15-3:15 EL & Jax Sew with Friends
	October					
Sunday 1 EL: Closed Jax: Closed Sunday	Monday 2 EL Basic Triangles am EL PAP Quilting &Tshirt Quilts aft Jax Viking/Pfaff Owner week3 aft/eve Monday	Tuesday 3 EL Viking/Pfaff Emb wk2 am EL Software owners aft Tuesday	Wednesday 4 EL PAP Sewing & Garment Projects am/aft EL Fabric Rope Bowl am Jax Software Club aft Jax Software Owner am	Thursday 5 EL PAP All Projects am Jax PAP All Projects am Thursday	Friday 6 EL Clam Up Bag 1:30-4:30 EL Epic Club am EL Icon Club aft Jax Epic Club am Jax Icon Club aft Friday	Saturday 7 EL Costume Making 10:15-3:15 EL PAP Sewing&Garment Projects 10:15-3:15 Jax PAP All Projects 10:15-3:15 Saturday
8 EL: Closed Jax: Closed	 9 EL PAP Quilting&Tshirt Quilts aft EL Sashing &Borders am Jax Viking/Pfaff Emb Own 1aft/eve 	10 EL Juki Own aft EL Kimberbell/PAP 10-4 EL Baby Lock owner week1 am	11 EL PAPSewing & Garments Projects aft EL Any Make Any Model am Jax PAP All Projects am	12 EL PAP All Projects am EL Serger Owner wk1 aft/eve Jax Baby Lock Owner week1 aft/eve	13 EL 2 Day Floriani Event	14 EL 2 Day Floriani Event EL Fabric Rope Bowl am EL PAP All Projects 10:15-1:15 Jax PAP All Projects 10:15-3:15 Jax Sew with Friends 10:15-3:15
Sunday	Monday	Tuesday	Wednesday	Thursday	Friday	Saturday
15 EL: Closed Jax: Closed	16 EL Basic Mach Quilting am EL PAP Quilting & T-Shirt Quilts aft Jax Fabric Rope Bowl am	17 Jax Any Make Any Model Mach am Jax Juki Own aft	18 EL PAP Sewing&Garment Projects am/aft EL Poncho Class am/aft EL Kimberbell Club 2pm Jax Embroidery Club am Jax Kimberbell Club 2pm Jax Serger Owner Week 1 aft/eve	19 EL PAP All Projects am Jax PAP All Projects am	20 EL Sew with Friends 10:15-3:15	 21 EL Ann's Happy Hour 10:30-12:30 (also virtual) EL Book Club 2pm EL Make a Tshirt Quilt 10:15-3:15 EL PAP Quilting Projects 10:15-3:15 Jax Ann's Happy Hour 10:30-12 Virtual Jax PAP All Projects 10:15-3:15 Jax Make a Tshirt Quilt 10:15-3:15
Sunday	Monday	Tuesday	Wednesday	Thursday	Friday	Saturday
22 EL: Closed Jax: Closed	 23 EL Machine Binding Basics am EL PAP Quilting & T-Shirt aft Jax Viking/Pfaff Embroidery week2 aft/eve 	24 EL Viking/Pfaff Owner Week 1 am EL Kevins Club aft	25 EL PAP Sewing & Gament Projects am/aft EL Pillowcase am Jax Serger Owner Week 2 aft/eve	26 EL PAP All Projects am EL Serger Owner aft/eve EL AccuQuilt Club aft/eve Jax PAP All Projects am Jax Baby lock Owner Week 2 aft/eve	27 EL Bernina 790 Pro Event El Take a Stand Tote 10:15-3:15	28 EL Bernina 790Pro Event EL PAP Bags, Garments & Sewing 10:15-3:15 EL Simple Elegant Tee 10:15-3:15 Jax Sew with Friends 10:15-3:15
			November			
Sunday 29 EL: Closed Jax: Closed	Monday 30 EL/Jax Wear Costume&Win EL Basic Piecing am EL PAP Quilting & T-Shirt Quilts aft Jax Basic Mach Quilting am	Tuesday 31 EL/Jax Wear Costume&Win EL Viking/Pfaff owner week2 am	Wednesday 1 EL Flange Pillow am EL PAP Sewing & Garment Projects am/aft Jax Software owner am Jax Software Club aft	Thursday 2 EL PAP All Projects am EL Fabric Rope Bowl Jax PAP All Projects am Jax Baby lock Emboirderey 1 aft/eve	Friday 3 EL Bernina Owners wk1 aft EL Baby lock ownwe wk1 am EL Kimberbell PAP 10-4	Saturday 4 EL Make a Tshirt Quilt 10:15-3:15 EL PAP Quilting Projects 10:15-3:15 Jax Make a Tshirt Quilt 10:15-3:15 Jax PAP All Projects 10:15-3:15
Sunday	Monday 6 EL Basic Triangles am	Tuesday	Wednesday 8 EL Any Make Any Model am	Thursday	Friday 10	Saturday
5 EL: Closed Jax: Closed	EL PAP Quilting & T-Shirt Quilts aft Jax Viking/Pfaff Owners week1 aft/eve	7 EL Viking/Pfaff Owners week3 am	EL PAP Sewing & Garment Projects aft Jax PAP All Projects am	9 EL QAYG Cosmetic Bag am EL PAP All Projects am		11 EL PAP Garments&Sewing Projects 10:15-3:15 Jax PAP All Projects 10:15-3:15 EL Sew with Friends 10:15-3:15
Sunday 12 EL: Closed Jax: Closed	Monday 13 Jax Viking/Pfaff Owner week2 aft/eve	Tuesday 14 EL Juki Own am EL Viking/Pfaff Embroidery1 am EL Software Owners aft Tuesday	Wednesday 15 EL PAP Sewing & Garments Projects am/aft EL Shaggy Chic Pillow aft EL Kimberbell Club 2pm Jax Kimberbell Club 2pm Jax Embroidery Club am Jax Baby Lock Owner Week 1 aft/eve	Thursday 16 EL PAP All Projects am EL QAYG Chrismtas Stocking am EL Serger Owners week1 aft/eve EL Kevins Club am EL AccuQuilt Club aft/eve Jax Serger Owners week1 aft Jax PAP All Projects am	Friday 17 EL Bernina Emb aft EL Baby lock owners week2 am EL Epic Club am EL Icon Club aft Jax Epic Club am Jax Icon Club aft	Saturday 18 EL Ann's Happy Hour 10:30-12:30 (also virtual) EL Book Club 2pm EL Quilted or Quiltsmart Jacket, all day Jax Ann's Happy Hour 10:30-12 Virtual Jax PAP All Projects 10:15-3:15 Jax T-Shirt Quilt 10:15-3:15
Sunday 19 EL: Closed Jax: Closed	Monday 20 EL Tshirt Prep Class am EL PAP Quilting & T-Shirt Quilts aft Jax Viking/Pfaff Owner week3 aft/eve Jax Baby Lock Owners wk2 aft/eve	Tuesday 21 EL Sample Sale Jax Any Make Any Model Mach am Jax Juki Own aft	Wednesday 22 EL Sample Sale	Thursday 23 EL & Jax Closed for Thanksgiving	Friday 24 EL Day After Thanksgiving &Sample Sale	Saturday 25 EL Sample Sale EL PAP All Projects 10:15-1:15 Jax Sew With Friends 10:15-3:15



Ann's Happy Hour East Lansing Saturday, September 23 (4th Saturday), October 21, November 18, December 9 (2nd Saturday)

> **Quilt -A-Thon** East Lansing & Jackson Fri Sept 1 & Sat Sept 2

Kimberbell Treats for My Boo Two-Day Embroidery Retreat

East Lansing Fri Sept 8 & Sat Sept 9

The Process of Designing With Debra Gabel East Lansing Sun Sept 17 & Mon Sept 18



Where Ya Been Workshop With Debra Gabel East Lansing **Tuesday Sept 19**

Floriani 2-Day Event East Lansing Fri Oct 13 & Sat Oct 14

Quilted Jacket with Denise Schober East Lansing Sat Nov 18, Mon Nov 27 & Tues Nov 28

> We will be Closed **Sundays Starting October 1st, 2023**

Hope to see you there!



JACKSON (517) 782-7100 or 1-800-782-3830

1965 Boardman Road Easy to find: I-94 at exit 138 (at US-127) Go 1 block south on West Ave then 2 blocks west (right) on Boardman Rd. (just past Lowe's) Store Hours: Mon-Thurs: 10-6 • Fri: 10-5 Sat: 10-4 • Sun: Closed www.countrystitches.com

EAST LANSING (517) 351-2416 or 1-800-572-2031 2200 Coolidge Road One block east of US-127 on Lake Lansing Road across from Meijers (12,000 sq. ft.) Store Hours: Mon, Wed, Thurs: 10-7 • Tues, Fri: 10-6 Sat: 10-4 • Sun: 12-4 (We will be closed Sundays starting October 1,2023) www.countrystitches.com





Shop with Country Stitches 24/7 with our Online Store. We have a great selection of books, patterns, precut fabrics, notions, and even sewing machines. You can choose to pick up your items in store, or have them shipped to you. Stop back often - we are always adding new items!



www.countrystitchesshop.com

Husqvarna®



VIKING®

Designer EPIC 2

top-of-the-line or ing & emproiders machine

Over 750 built-in embroidery designs, 8 embroidery fonts in three different sizes, and on-screen access to thousands more designs on the mySewnet" Library with a subscription." Place

- Largest Embroidery Area, up to 360 x 350mm*
- * Large Working Area more than 12" (310mm) to the right of the needle.
- · Integrated Dual Feed Technology (a built-in walking foot)
- Adjustable Laser Sewing Guidance
- Over 040 edicthes

Inventory is running out on the DESIGNER EPIC" 1. Visit your nearest HUSQVARNA® VIKING® retailer for great pricing!

Plus!

Closeout Speical 30% Off With Trade In



Offer valid September 1 - October 31, 2023.

NEWS, DEEGHER ENC, DEEGHER, and INTERVENT are analyzed to all REH Locations (S. Luci). HURS/MARM and the "H" Course Design are analyzed before the set of the set trade in me All pricing decisions are at the same decretion of the results. ""Restause regard after included explores." Ho day has and express. "Web optional DENOVER" Plagents: House No prior penchanan field at antibative(INCOMPERATION)" resulting to USA.



Valid through December 31, 2023

We Will Be Closed Sundays Starting **October 1st, 2023**

Floriani 2 Day Event

JOIN US FOR A 2-day FALLY-JOLLY HANDS ÓN[®] **EMBROIDERY EXTRAVAGANZA**



Create

One, 2-sided project

Learn

- Layered, 3D embroidery
- Applique
- Embellishing the project
- Hooping techniques

INCLUDES: EXPERT INSTRUCTION, ALL KIT CONTENTS, DESIGN FILES







www.RNK-Floriani.com

EVENT FEE: \$99.99





Country Stitches 2-day Hands-On Events



Call us for more details and to get signed up! 517-351-2416 ext 4